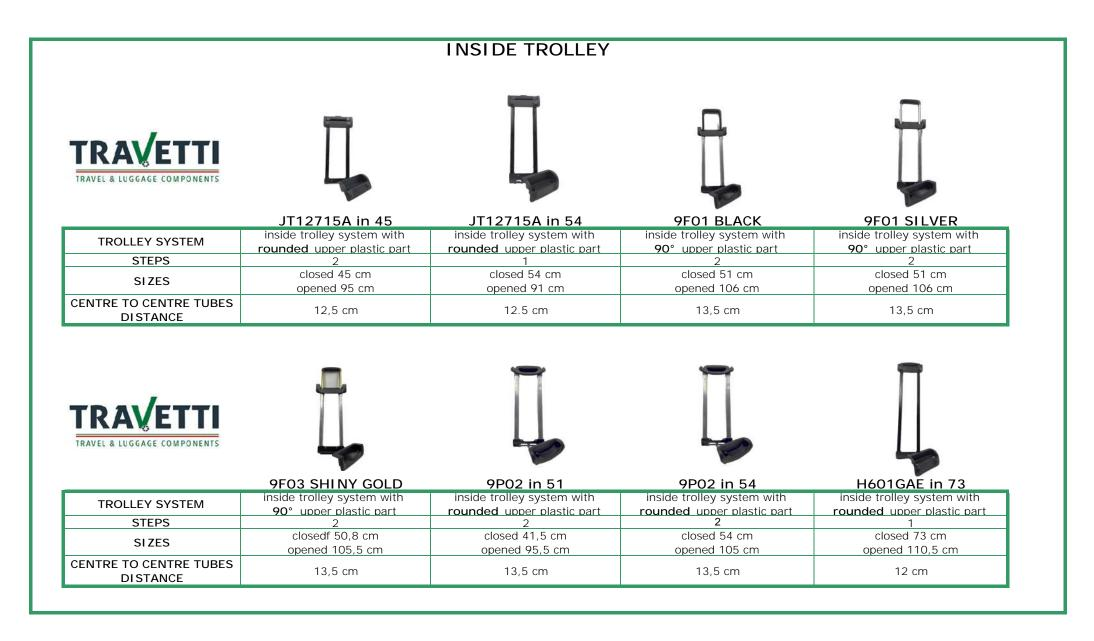
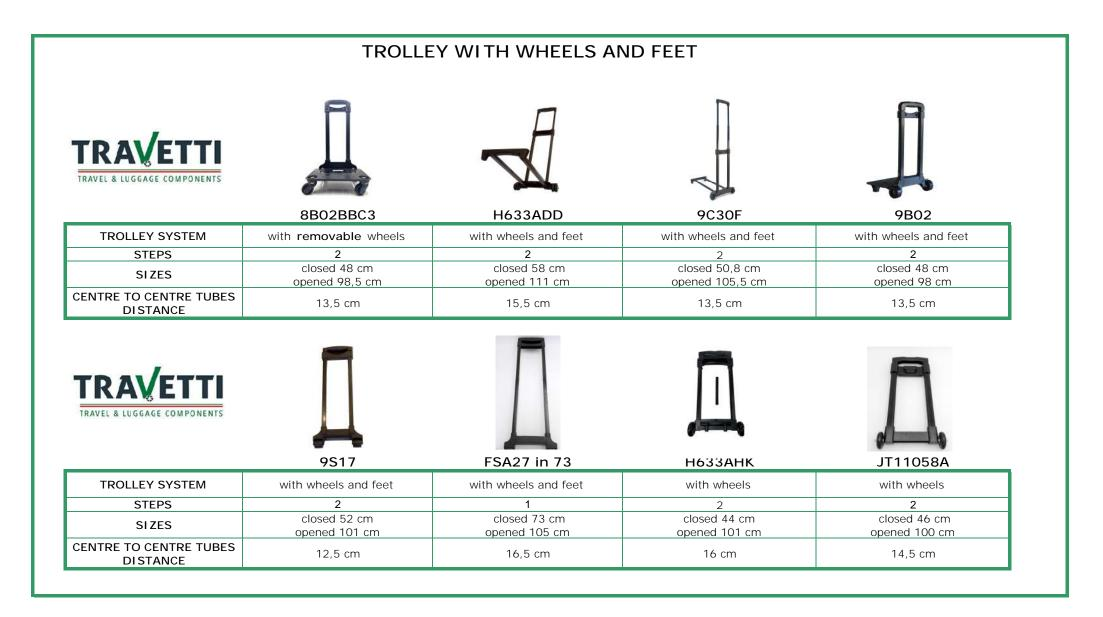


		PILOT/MONUTBE		
TRAVEL & LUGGAGE COMPONENTS		Î		
	8C01	9C17	JT11342	JT11346A
TROLLEY SYSTEM	pilot	pilot	pilot	pilot
STEPS	2	3	4	2
SIZES	closed 41 cm opened 93,5 cm.	closed 33 cm opened 89 cm.	closed 33 cm opened 99 cm.	closed 38 cm opened 87 cm.
CENTRE TO CENTRE TUBES DISTANCE	14,5 cm	13 cm	12,5 cm	13 cm
TRAVETTI TRAVEL & LUGGAGE COMPONENTS	D JT11303D	JT12712A	T XL4021E3	J T11383B
	pilot	JT12712A monotube	XL4021E3 monotube	JT11383B monotube
TRAVEL & LUGGAGE COMPONENTS	pilot 4	monotube 2	monotube 2	monotube 3
TRAVEL & LUGGAGE COMPONENTS	pilot	monotube	monotube	monotube







TROLLEY WITH WHEELS AND FEET

TRAVEL & LUGGAGE COMPONENTS	TS103
TROLLEY SYSTEM	with wheels and feet
STEPS	2
SIZES	closed 50 cm opened 97 cm
CENTRE TO CENTRE TUBES	

COMPACT WHEELS						
TRAVEL & LUGGAGE COMPONENTS						
	WJ8010	AD505B2P	S18	WA0062		
WHEEL	compact wheel	compact wheel	compact wheel	compact wheel		
DIAMETER	70 mm.	50 mm	70 mm.	70 mm		
SIZES	80x120 mm	85x65 mm	220x80 mm	220x90 mm		
FRAVETTI						
TRAVEL & LUGGAGE COMPONENTS			Y			
	JW22064A	JW22053A	JW22630A	JW22086A		
	JW22064A compact wheel	JW22053A compact wheel	JW22630A compact wheel	JW22086A compact wheel		
TRAVEL & LUGGAGE COMPONENTS						
TRAVEL & LUGGAGE COMPONENTS	compact wheel	compact wheel	compact wheel	compact wheel		



EXTERNAL WHEELS





		~ ~	• •	5

WW3031

WHEEL	WHEEL external wheels		external wheels	
DIAMETER	35 mm	40 mm	90 mm	
SIZES	55x140 mm	70x70 mm	145x100	

360° WHEELS



TRAVETTI

TRAVEL & LUGGAGE COMPONENTS



WA403E







	WW3087	JW8036	JW8036-B1B1	JW23298A
WHEEL	external wheels	external wheels	external wheels	external double wheels
DIAMETER	40 mm	55 mm	50 mm	52 mm
SIZES	70x70 mm	75X65 mm	75X67 mm	70x70 mm

		360° WHEELS		
TRAVEL & LUGGAGE COMPONENTS	3		0 7	
	JW22709A	JW23531A	JW23626A	JL0132
WHEEL	external wheels	external removable wheels	external removable wheels	external double wheels
DIAMETER	35 mm	50 mm	50 mm	55 mm
ZIZES	48x55 mm	75x80 mm	70X80 mm	70x75 mm
TRAVETTI		88	- In - un	
	JF5103A	JW22519A-JW22519B	JW23334A	JW22178A
TRAVEL & LUGGAGE COMPONENTS	JF5103A external wheels	JW22519A-JW22519B external wheels	JW23334A external wheels	JW22178A external wheels
TRAVEL & LUGGAGE COMPONENTS				

SPECIAL WHEELS



WHEEL

DIAMETER

ZIZES

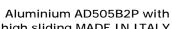


special wheel

50 mm

85x65 mm



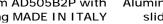


special wheel

50 mm

85x65 mm

high sliding MADE IN ITALY



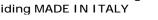
Aluminium WJ8010 with high Carbon AD505B2P with high

sliding MADE IN ITALY

special wheel

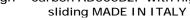
70 mm.

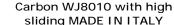
80x120 mm











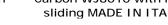
70 mm.

80x120 mm

1	Carbon WJ8010 with h	İ
	sliding MADE IN ITAL	١.

n	Carbon WJ8010 with hi
	sliding MADE IN ITAL

In	Carbon WJ8010 with h
	sliding MADE IN ITAL



special wheel











	WJ8010 with high sliding MADE IN ITALY	AD700B2 with high sliding MADE IN ITALY	Trasparent AD700B2 with high sliding MADE IN ITALY	AD505B2P with high sliding MADE IN ITALY
WHEEL	special wheel	special wheel	special wheel	special wheel
DIAMETER	70 mm.	70 mm.	70 mm.	50 mm
SIZES	80x120 mm	80x100 mm	80x100 mm	85x65 mm

SPECIAL WHEELS and COVER











Special wheels machined to design MADE IN ITALY

	AD505B2P AIRWHEEL MADE IN ITALY	WJ8010 in carbon finish with high sliding MADE IN ITALY	AD505B2P covered in leather MADE IN ITALY
WHEEL	special wheel	special wheel	
DIAMETER	50 mm	70 mm.	
SIZES	85x65 mm	80x120 mm	

WHEEL COVER



AD505B2P COVER MADE IN ITALY

6



WJ8010 COVER MADE IN ITALY





MADE IN ITALY



IN ITALY

		ONLY WHEELS		
TRAVEL & LUGGAGE COMPONENTS				
	PU Wheel diam. 40	PVC Wheel diam. 50	PU Wheel diam. 50	PVC Wheel diam. 60
WHEEL	PU wheel	PVC wheel	PU wheel	PVC wheel
DIAMETER	40 mm	70 mm.	50 mm.	60 mm.
	40 11111	7011111		
SIZES	40x18 mm	80x120 mm	18x50 mm	18x60 mm
sizes			18x50 mm	
	40x18 mm	80x120 mm		18x60 mm
SIZES	40x18 mm	80x120 mm	PVC Wheel diam. 70	18x60 mm

ONLY WHEELS and BEARING











	PVC Wheel diam. 90	ITALIAN BEARING	CINA BEARING	ITALIAN BEARING
WHEEL	PVC wheel	Italian bearing with hole diam. 8 mm	Cina bearing with hole diam. 6 mm	Italian wheel bearing diam. 40 mm
DIAMETER	90 mm	8 mm	6 mm	8 mm
SIZES	21x90 mm			









		PIVOT	PIVOTS	SPACER FOR PIVOT	WHEEL AND TROLLEY FIXING PART
Γ	COMPONENTS	pivot	pivots	spacer for pivot	gold, black, nickel, raw wheel and trolley fixing part
	DIAMETER	6 mm	8 mm	various	
	SIZES	6x30 mm	8x14 / 8x28 mm	various	

		FEET		
TRAVEL & LUGGAGE COMPONENTS				
	BA006B	G301B	G301C	BA009A
SIZES	50x18,5 mm	50x24 mm	60x30 mm	62x22 mm
TRAVEL & LUGGAGE COMPONENTS	BA009B	BA009C	BA009D	BA009E
SIZES	65x25 mm	65x30 mm	76x32 mm	77x35 mm
TRAVEL & LUGGAGE COMPONENTS				
	BA019A	BA059F	BA041A	FA030A-38 cm
	Ι			

		FEET	
TRAVEL & LUGGAGE COMPONENTS			2 21
	FA038A-53 cm	JF5041A-71 cm	BA053A
SI ZES	530x16 mm	710x15 mm	60x30 mm
TRAVEL & LUGGAGE COMPONENTS	BRASS AND ALUMINIUM	BRASS AND ALUMINIUM	BRASS AND ALUMINIUM
	CYLINDRICAL FOOT	CYLINDRICAL FOOT	special FEET
SIZES	20x16 mm	20X24 mm	23x34 mm
TRAVEL & LUGGAGE COMPONENTS			
	FA022B	FA020A	FA017B
SIZES	bumper 205x85 mm	bumper 195x110 mm	bumper 190x120 mm

		HANDLES		
TRAVEL & LUGGAGE COMPONENTS				
	HB20A	H6015B	RB025	RB047
	plastic handle	plastic handle	plastic handle	plastic and leather handle
TRAVEL & LUGGAGE COMPONENTS	RB016	TR01	TR02	RETRACTABLE
	plastic handle	iron handle	iron handle	steel retractable handle

		LOCKS		
TRAVEL & LUGGAGE COMPONENTS				
	8092	8164	103	
DESCRIPTION	lock	lock	TSA lock]
TRAVEL & LUGGAGE COMPONENTS	801	701	800	108
DESCRIPTION	brass TSA lock	brass lock	TSA lock	TSA lock
TRAVEL & LUGGAGE COMPONENTS			EIE EIE EIE	
	803	901	3006	_
SIZES	TSA lock	TSA lock	TSA lock]



I RON AND STEEL REINFORCEMENT						
TRAVEL & LUGGAGE COMPONENTS						
	I RON AND STEEL REINFORCEMENT BARS	I RON AND STEEL REI NFORCEMENT BARS CUTTED BY LASER	DOUBLE I RON REINFORCEMENT BARS FOR DOCTOR BAG	I RON REINFORCEMENT FOR FRAME		
	METAL SPRING AND CONNECTOR VARIOUS DIAMETERS					

